

GI NURSES CONNECT

MEETING SUMMARY GI CANCER NURSING HIGHLIGHTS FROM ESMO 2022

Paola Belardi, RN
San Donato Hospital, Arezzo, Italy

SEPTEMBER 2022

DISCLAIMER



Please note: Views expressed within this presentation are the personal opinions of the author. They do not necessarily represent the views of the author's academic institution or the rest of the GI NURSES CONNECT group.

This content is supported by an Independent Educational Grant from Bayer.

Disclosures: Paola Belardi does not have any relevant financial relationships to disclose.

NUTRISCORE: NUTRITIONAL SCREENING IN COLORECTAL CANCER PATIENTS PREVIOUS TO CANCER-SPECIFIC TREATMENT

Legido R, et al. ESMO 2022. Abstract #CN13. Oral presentation

BACKGROUND AND METHODS



Background

- Malnutrition affects patients with cancer throughout their illness
 - More than half of patients lose >5% of their body weight following onset of disease¹
- Early nutritional intervention to avoid irreversible cachexia and functional deterioration requires nutritional screening²

Methods

- Patients with newly diagnosed colorectal cancer (CRC)
 attending their first oncology nursing visit (April to November 2021) were assessed with NUTRISCORE,³ a nutritional screening tool validated in patients with cancer
- Patients with a score of ≥5 were referred to the clinical nutrition unit (CNU) for a full nutritional assessment

NUTRISCORE

- A. Have you lost weight involuntarily in the last 3 months?
 - No
 - I am not sure 2

If yes, how much weight (in kilograms) have you lost?

- 1-5
- 6-10 11-15
- 11-15 ≥15
- Unsure

B. Have you been eating poorly in the last week because of decreased appetite?

No 0 Yes 1

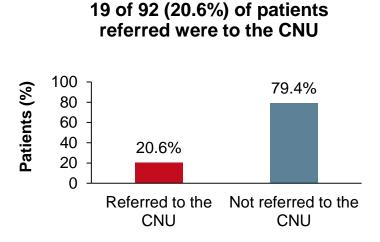
Location / Neoplasm	Nutritional risk	Score
Head and neck Upper GI tract: oesophagus, gastric, pancreas, intestines Lymphoma that compromised GI tract	High*	+2
Lung Abdominal and pelvis: liver, biliary tract, renal, ovaries, endometrial	Medium	+1
Breast Central nervous system Bladder, prostate Colorectal Leukaemia, other lymphomas Others	Low	+0
Treatment	YES (+2)	No (+1)
The patient is receiving concomitant chemoradiotherapy		
The patient is receiving hyper fractioned radiation therapy		
Haematopoietic stem cell transplantation		
	YES (+1)	No (+0)
The patient is receiving chemotherapy		
The patient is only receiving radiotherapy		
	YES (+0)	No (+0)
Other treatments or only symptomatic treatment		
The patient is only receiving radiotherapy	` ,	No

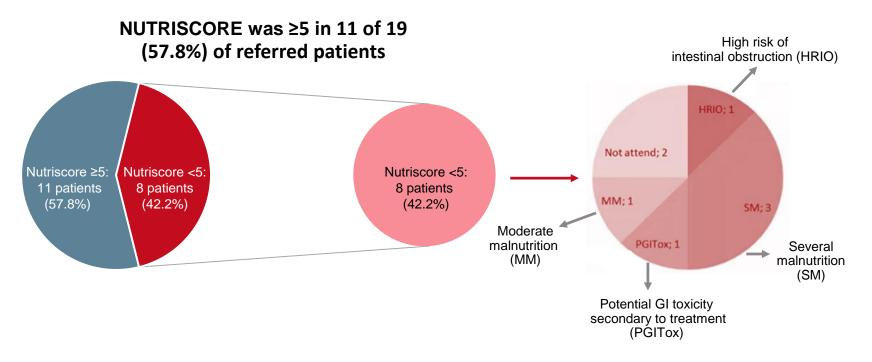
^{*} Please repeat the screening every week for those patients at high risk

RESULTS



- 92 patients were registered: mean age was 68.6 years, 70.6% were male
- NUTRISCORE was ≥5 in 11 of 19 (57.8%) referred patients
 - Remaining patients were referred based on nursing clinical criteria





CONCLUSIONS



- The use of nursing clinical criteria together with NUTRISCORE allows us to more effectively detect patients with newly diagnosed CRC who may be at risk for malnutrition
- NUTRISCORE allows us to anticipate the nutritional needs of patients with CRC before starting cancer-specific treatment
 - Continued monitoring during treatment should also be implemented for patients not showing pre-treatment malnutrition¹

WORKPLACE VIOLENCE AGAINST CANCER NURSES DURING THE COVID-19 PANDEMIC: A CORRELATIONAL-PREDICTIVE STUDY

Catania G, et al. ESMO 2022. Abstract #CN35. Poster presentation

BACKGROUND AND METHODS



Background

- Workplace violence (WPV) negatively impacts both healthcare workers and organisations
- Nurses are the most exposed healthcare workers to WPV

Methods

- Secondary analysis of medical cancer inpatient units from a large national Italian study (January to April 2021) assessing WPV against nurses and its predictive factors
- Data were collected through the Practice Environment Scale of the Nursing Work Index (PES-NWI) and the adapted Violence in Emergency Nursing and Triage (VENT) questionnaire
- Descriptive and logistic regression analyses were conducted

RESULTS

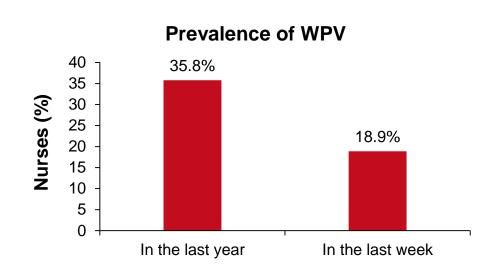


DEMOGRAPHICS AND OUTCOMES

- 201 cancer nurses: 84.6% were female, mean age (SD) was 41.2 (10.8) years
- Many reported WPV in the last week or year (Figure)
- The number of patients was higher for nurses experiencing WPV nurses (MD: 3.7; p=0.004)



- When the number of patients is higher (OR [95% CI]: 1.07 [1.01-1.14]; p=0.021)
- When nurses perceive WPV as part of their normal work environment (OR [95% CI] 2.95 [1.17-7.42]; p=0.021)
- WPV worsens the work environment and the physician—nurse relationship (MD: −0.2; p=0.039 and MD: −0.2; p=0.0039, respectively)



RESULTS AND CONCLUSIONS



Results

- Nurses who perceive patient and/or caregivers' cultural aspects as predictors are more likely to experience WPV (OR [95% CI] 3.53 [1.19-10.44]; p=0.023)
- Nurses who perceive patient and/or caregivers' alcohol abuse as a predictor are less likely to experience WPV (OR [95% CI] 0.19 [0.05-0.72]; p=0.015)
- Prevention procedures the lower risk of WPV (OR [95% CI]: 0.23 [0.09-0.62]; p=0.004)

Conclusions

- WPV against nurses was present during the COVID-19 pandemic
- Public healthcare services can reduce the likelihood of nurses experiencing WPV by investing in improvements to the working environment
- Integrated, multimodal programmes focused on prevention and management are of value in reducing the likelihood of nurses experiencing WPV

INDIVIDUAL FACTORS LEADING TO DELAY IN DIAGNOSIS IN PATIENTS WITH COLORECTAL CANCER AND THEIR ILLNESS PERCEPTIONS

Ege Tanrikulu Ü, et al. ESMO 2022. Abstract #CN15. Oral presentation

BACKGROUND AND METHODS



Background

- Any delay between experiencing the first symptoms of CRC and seeking medical help can affect patient outcomes¹
- Understanding factors that contribute to disease perception and a delay in seeking medical help in
 patients with signs and symptoms of CRC may improve treatment outcomes

Methods

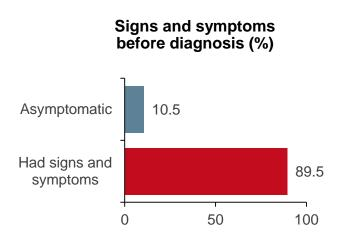
- Descriptive, cross-sectional, single-centre study conducted in 114 patients from a medical oncology outpatient clinic of University Hospital Ankara
- Data extracted using 36-item questionnaire assessing:
 - Demographics and clinical features
 - Knowledge, experience, and perception of CRC symptoms + Bristol stool scale
 - Time taken to seek medical attention
 - Brief illness perception questionnaire^{2,3}

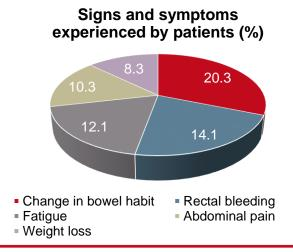
RESULTS

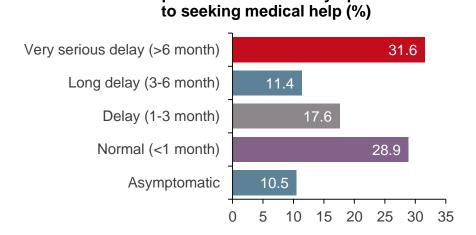


DEMOGRAPHICS AND OUTCOMES

- Mean (SD) age 65.7 (11.1) years; middle income (59.6%); university educated (46.5%)
- Mean (SD) duration of CRC: 25.6 (31.7) months; stage ≥ III at diagnosis: 65.0%; family history of CRC: 28.1%
- 83.3% had not been screened for CRC; 76.3% were unaware of the symptoms of CRC
- Lack of university education was associated with delay in time to seek medical attention (χ^2 =7.9; p<0.05)
- Change in bowel habit was associated with delay in seeking medical attention (χ^2 =7.8; p<0.05) while rectal bleeding was not (χ^2 =1.6; p=0.204)







CONCLUSIONS



- Despite the presence of symptoms associated with CRC, there is considerable delay in the time to patients seeking medical help due to lack of awareness surrounding the symptoms of CRC
- Targeted and tailored interventions that consider the sociocultural context are needed

UNDERSTANDING THE TREATMENT EXPERIENCES OF ADULTS DIAGNOSED WITH EARLY-ONSET COLORECTAL CANCER: A QUALITATIVE STUDY

Hamilton A, et al. ESMO 2022. Abstract #1434P. Poster presentation

BACKGROUND AND METHODS



Background

- The incidence of early-onset CRC (defined as CRC in adults age under 50 years) is increasing
- Diagnosis and treatment of early-onset CRC presents unique challenges; there is a need for a better understanding of patient needs

Methods

- Individuals diagnosed with and treated for early-onset CRC in the UK in the last 5 years were recruited from social media
- Virtual, semi-structured interviews were held with participants from August 2021 to March 2022;
 these were recorded and transcribed verbatim
- Data were analysed using thematic analysis

RESULTS



• 21 individuals with stage I-IV disease participated in the interviews (female: n=16; male: n=5)

Theme 1

The impact of treatment on an individual's health and wellbeing

Physical

- The physical implications of treatment are challenging
- · Patients are often ill-prepared

Psychological

- Complicated psychological issues are common
- Going through cancer treatment is lonely/isolating
- Participants described fear, anxiety, depression, loss of control, and altered body image

Social

 Most managed financially with lower stress than anticipated

"It's only a 10 minute walk away...and I felt like an old man walking down the street, you know, just struggling with with every step"

"I'm a very positive person normally, but I have to say my physical health was in the gutter and my mental health was in the gutter"

Theme 2

Interaction with healthcare throughout the patient journey

Healthcare professionals (HCPs)

- Interaction and care from HCPs is fundamental to coping
- Participants value honesty, consistency, and good communication
- Involvement of multiple HCPs can complicate care

Treatment plan

- Patients defer to doctors for care decisions
- Many feel a lack of autonomy

Healthcare system

- No prior experience of the NHS is common among participants
- Participants feel their care is of a high level
- Pressure on NHS evident;
 NHS is perceived to be fragmented

"It felt like high-quality treatment, and I felt like I could trust my surgeon and everyone I spoke to...the system as a whole doesn't feel like it works together"

Theme 3

Support during cancer treatment

Family and friends

- Great practical and emotional support from family and friends
- Guilt associated with being a burden on their loved ones
- Instinct to protect people close to them

Online

- Used the internet to connect with other patients with early-onset CRC and for information
- Negatives to being online, such as misinformation or distress

"Everybody comes out from everywhere when you get diagnosed with something and you're going through a hard time, and you don't realise how loved you are, when you get so much support. So it's definitely brought everybody a lot closer, I think. There's some goodness in it"

Theme 4

Unmet needs during the treatment phase of the patient journey

Information

- Multiple sources of information, which were often conflicting or lacking
- Strong desire to be well informed about their care

Holistic care

- HCPs were focused on physical issues during treatment
- Sources of support were often informal, and services for younger patients were lacking
- Support and guidance in the area of sex and intimacy was inadequate
- "A big worry for me because so much had changed, and so much of your image has changed, and you don't feel sexy anymore because you have a scar, you have a bag hanging from you"

Theme 5

The impact of COVID-19 on treatment experiences

Negative

- Participants often struggled with attending appointments alone
- Plans for treatment could change rapidly, creating uncertainty
- Less support available to patients both in the NHS and in their wider network

<u>Positive</u>

- Restrictions on visitors to hospital wards was perceived as beneficial
- Lockdown was helpful as patients did not feel like they were missing out, and were able to continue to work and socialise virtually

"There just wasn't anybody there, there was nobody in offices, there was nobody manning the phones, so in terms of that, I felt very alone in that"

CRC, colorectal cancer

CONCLUSIONS



- Cancer treatment has a negative effect on health and wellbeing; some of these negative
 effects may have long-term impact
- The treatment journey is complex and uncertain, with a high volume of information and difficult decisions to be made; HCPs play a key role in how patients are managed
- Patients are grateful for support and motivation from family and friends
 - Many also found support online
- The COVID-19 pandemic exacerbated struggles during treatment, but there were some positives
- Unmet needs included a lack of consolidated information and a lack of holistic care

HCP, healthcare professionals

SUMMARY

SUMMARY



Closing thoughts from Paola Belardi

- NUTRISCORE can help nurses detect a potential nutritional problem before starting treatment, aiding both treatment outcomes and patient wellbeing
- Tackling WPV requires investment in prevention strategies with substantial involvement of cancer nurses
- Patient education with a focus on symptom recognition is key to promoting earlier diagnosis and improving therapeutic outcomes in CRC
- Targeted care for patients with early-onset CRC is lacking; more holistic care focused on mental health issues and fertility counselling is required

REACH GI NURSES CONNECT VIA TWITTER, LINKEDIN, VIMEO & EMAIL OR VISIT THE GROUP'S WEBSITE

https://ginursesconnect.cor2ed.com/



Follow us on Twitter @ginursesconnect



Follow the

GINURSESCONNECT

Group on LinkedIn



Watch us on the Vimeo Channel GINURSES CONNECT



Email louise.handbury @cor2ed.com



GI NURSES CONNECT Bodenackerstrasse 17 4103 Bottmingen SWITZERLAND

Dr. Froukje Sosef MD



+31 6 2324 3636



froukje.sosef@cor2ed.com

Dr. Antoine Lacombe Pharm D, MBA



+41 79 529 42 79



antoine.lacombe@cor2ed.com



Connect on LinkedIn @GI NURSES CONNECT



Watch on Vimeo @GI NURSES CONNECT



Visit us at https://ginursesconnect.cor2ed.com/



Follow us on Twitter @ginursesconnect

